RF Smart AC Switch & Push Switch

Model No.: SS-B

RF AC Switch/Relay output/Push onoff/Wall junction box mounting

Features

- RF smart switch with relay output, without dimming function.
- To switch single color LED lamps, traditional incandescent and halogen lights.
- · Compatibility with RF 2.4G dimming remote control.
- · Connect with external push switch optional.
- Easy to be placed in standard wall junction box behind a push switch.



CE RoHS emc LVD

Technical Parameters

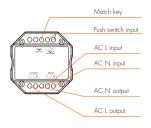
Input and Output	
Input voltage	AC100-240V
Output voltage	AC100-240V
Output current	Max 1.5A
Output power	150-360W
Input signal	RF 2.4GHz + Push switch
RF Control distance	30m(Barrier-free space)

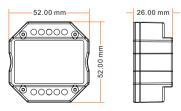
Environment	
Operation temperature	Ta:-30°C ~+55°C
Case temperature (Max.)	Tc: +65°C
IP rating	IP20

Safety and EMC	
EMC standard (EMC)	ETSI EN 301 489-1 V2.2.3 ETSI EN 301 489-17 V3.2.4
Safety standard(LVD)	EN 62368-1:2020+A11:2020
Radio Equipment(RED)	ETSI EN 300 328 V2.2.2
Certification	CE,EMC,LVD,RED

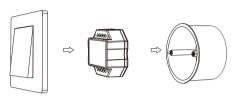
Warranty	
Warranty	5 years
Weight	
Net weight	0.041kg
Gross weight	0.051kg

Mechanical Structures and Installations

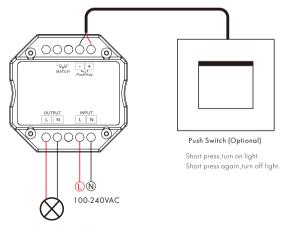




Typical Wall Junction Box Mounting



Wiring diagram



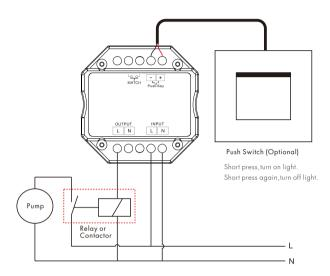
Non-dimmable LED light

Note:

- The upper Push-key input port can not connect any AC or DC power supply, otherwise, the product will be damaged.
- If output connect with capacitive or inductive load, the maximum output current only up to 1.5A.
 If output connect with resistive load, the maximum output current may up to 5A.

User Monual Ver 1.0.7

3. An additional AC relay or contactor is needed when total input current of the load (such as pump) is higher than 1.5A or inrush current is greater than 15A.



Match Remote Control (two match ways)

End user can choose the suitable match/delete ways. Two options are offered for selection:

Use the controller's Match key

Match:

Short press match key, immediately press on/off key (single zone remote) or zone key (multiple zone remote) of the remote.

Delete:

Press and hold match key for 5s to delete all match, The light blinks 5 times means all matched remotes were deleted.

Use Power Restart

Match:

Switch off the power, then switch on power, repeat again. Immediately short press on/off key (single zone remote) or zone key (multiple zone remote) 3 times on the remote.

Delete:

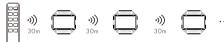
Switch off the power, then switch on power repeat again. Immediately short press on/off key (single zone remote) or zone key (multiple zone remote) 5 times on the remote.

Available RF remote



Application notes

1. All the receivers in the same zone.



RF remote

Auto-transmitting: One receiver can transmit the signals from the remote to another receiver within 30m,

as long as there is a receiver within 30m, the remote control distance can be extended.

Auto-synchronization: Multiple receivers within 30m distance can work synchronously when they are controlled by the same remote.

Receiver placement may offer up to 30m communication distance. Metals and other metal materials will reduce the range.

Strong signal sources such as WiFi routers and microwave ovens will affect the range.

We recommend for indoor applications that receiver placements should be no further apart than 15m.

2. Each receiver(one or more) in a different zone, like zone 1, 2, 3 or 4.



User Manual Ver 1.0.7