

Product Specification

Title	Constant Voltage Flicker Free LED Driver		
Model	BQ-075FNAV		
Specification	Input: 220~240Vac 50/60Hz Output: 12V/6.25A 24V/3.125A		
Power Range	75W		
Author	R&D		
Document NO.	RDPS-2602		
Date	2022-09-11		
Revision	2.0		



1. Product Description

1.1 This engineering report describes the design for a Constant Voltage LEDDriver for LED applications.

1.2 Prototype Photo

LED Driver Constant Voltage - Flocker Free MODEL-18-0-9-18-14-0-9-18-18 Nord-18-0-18-0-18-0-9-18-

1.3 Physical size

L	W	Н
(mm)	(mm)	(mm)
205	59	33
±1	±1	±1

Features

- ●220~240Vac 50/60Hz
- •Built-in active PFC function
- •Flicker Free
- Short circuit, Over current, Over voltage Protection
- •Air Cooling
- •Applied to LED lighting etc

- •No load and Safety Protection Device
- •Installed economically and quickly
- •Complied with the world safety standard of lighting
- •protection class II
- •5 years Warranty

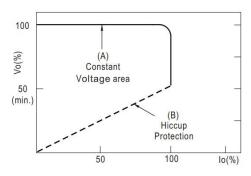
Description

BQ-075FNAV LED Driver is a kind of Constant Voltage LED power supply that our company R&D, with high power factor, high efficiency, high precision, adopting the high efficiency, stable, low loss of switch control chip. It was made with high-quality components, so it had the characteristics like low noise, energy-saving, environmental protection, and long life, etc.



1.3 Working principle

BQ-075FNAV LED Driver is with the CV feature, the working condition is as the picture under.



Typical output current normalized by rated current (%)



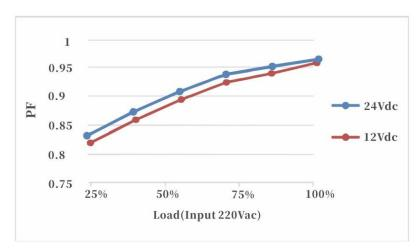
2. Electric Idiosyncrasy

2.1 Specs.

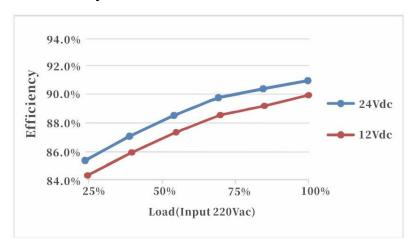
	Model		BQ-075FNAV	
	DC Voltage	12V	24V	
	Output Current	6.25A	3.125A	
Output	Output Power		75W	
		Modulation depth ≤1% Complies with the flicker-free standard (IEEE Std 1789-2015)		
	Voltage Tolerance	±0.5V		
	Line Regulation	±0.5%		
	Load Regulation	±2.0%	±0.5%	
		220-240VAC	·	
		47-63Hz		
		0.95@230VAC		
	load			
Input THD(Typ.)@ full load		<20%		
	Efficiency(Typ.)@ full load	90%	91%	
AC Current(Max.)		0.43A@230VAC		
	Inrush Current (Typ.)	20A, 50%, 1.6ms		
	Leakage current	<0.50mA		
		shut down o/p voltage, re-power on to recover after fault		
		condition is removed		
		≤120% constant current limiting, auto-recovery		
	Over temperature	100 ℃±10 ℃ shut down o/p voltage, automatically recover after cooling.		
	Working TEMP.	-40~+60°C (see below derating curve)		
		20~90%RH, non-condensing		
		-40~+80°C,10~95%RH		
Environment	TEMP .coefficient	±0.03%/℃(0~60℃)		
	Vibration	10~500Hz, 2G 10min./1 cycle,period for 60min. each		
		along X,Y,Z axes		
	Safety standards	EN61347		
	Withstand voltage	I/P-O/P: 3.75KVac		
Safety& EMC	Isolation resistance	I/P-O/P:100MΩ/500\	VDC/25℃/70%RH	
		EN55015; EN61000-3-2; EN61000-3-3;		
	EMC IMMUNITY	EN61547		
	Net. Weight	0.4KG		
Others	Dimension	205*59*33mm (L*W*H)		
	Warranty	5 Years		

2.2 Characteristic Curve

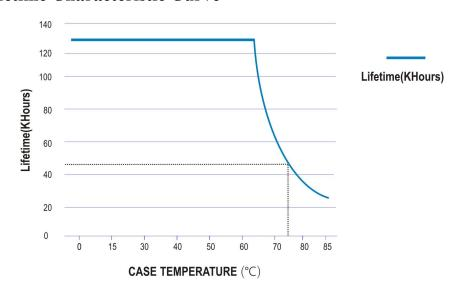
2.2.1 Power Factor Characteristic Curve



2.2.2 Power Efficiency Characteristic Curve



2.2.3 Lifetime Characteristic Curve





3. Real Photo



