

# **Product Specification**

Title	0-10V Dimmable LED Driver		
Model	<b>BQ-100ANAV</b> (Constant Voltage / Flicker Free)		
Specification	Input: 220~240Vac 50/60Hz Output: 12V/8.34A 24V/4.17A		
Power Range	100W		
Author	R&D		
Document NO.	RDPS-2602		
Date	2022-09-11		
Revision	2.0		




### 1. Product Description

1.1 This engineering report describes the design for a 0-10V dimmable Constant Voltage LED Driver for LED applications.

#### 1.2 Prototype Photo

### 1.3 Physical size



#### **Features**

- ●220~240Vac 50/60Hz
- •Built-in active PFC function
- •Flicker Free
- Short circuit, Over current, Over voltage Protection
- Air Cooling
- •Applied to LED lighting etc

- •No load and Safety Protection Device
- •Installed economically and quickly
- •Complied with the world safety standard of lighting
- •protection class II
- •5 years Warranty

## **Description**

BQ-100ANAV 0-10V dimmable LED Driver is a kind of Constant Voltage dimmable LED power supply that our company R&D, with high power factor, high efficiency, high precision, adopting the high efficiency, stable, low loss of switch control chip. It was made with high-quality components, so it had the characteristics like low noise, energy-saving, environmental protection, and long life, etc.

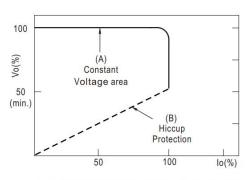


### 1.4 Working principle

BQ-100ANAV 0-10V Dimmable LED

Driver is with the Constant Voltage

feature, the working condition is as the



Typical output current normalized by rated current (%)

#### 1.5 Circuit Drawing

picture under.



- Connect the 0-10V signals to the DIM terminal and the positive electrode connects to +, and the negative electrode connects to -.
- In 0-10V dimming mode, when the input voltage is less than 0.9V, the light will be turned off. When it's more than 0.9V, the light will be turned on. ( $\pm 0.2$ V tolerance is acceptable.)
  - The minimum dimming depth of 0-10V dimming is 0.5%.
- The pins of the 0-10V DIM terminal without any signal connected: 100% rated output current



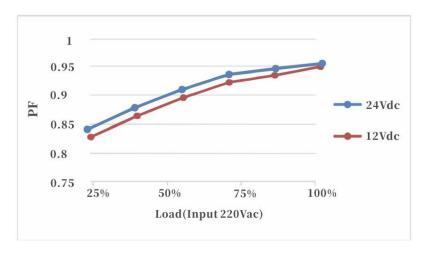
## 2. Electric Idiosyncrasy

## 2.1 Specs.

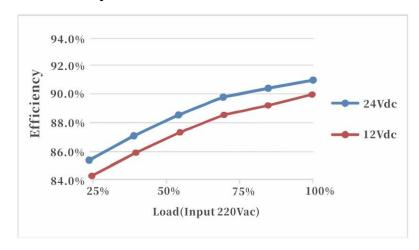
Model		BQ-100ANAV	
Output	DC Voltage	12V	24V
	Output Current	8.34A	4.17A
	Output Power	100W	
	Flicker Index	Modulation depth ≤1% Complies with the flicker-free standard (IEEE Std 1789-2015)	
	Voltage Tolerance	±0.5V	
	Line Regulation	±0.5%	
	Load Regulation	±2.0%	±0.5%
	Voltage Range	220-240VAC	
	Frequency Range	47-63Hz	
	*Power Factor(Typ.)@ full load	0.95@230VAC	
Input	THD(Typ.)@ full load	<20%	
		90%	91%
	AC Current(Max.)	0.55A@230VAC	
	Inrush Current (Typ.)	20A, 50%, 1.6ms	
	Leakage current	<0.50mA	
Protection	Short Circuit	shut down o/p voltage, re-power on to recover after fault condition is removed	
	Over Loading	≤120% constant current limiting, auto-recovery	
	Over temperature	100℃±10℃ shut down o/p voltage, automatically recover after cooling.	
	Working TEMP.	-40~+60°C (see below derating curve)	
Environment	Working Humidity	20~90%RH, non-condensing	
	Storage TEMP. Humidity	-40~+80℃,10~95%RH	
	TEMP .coefficient	±0.03%/℃(0~60℃)	
	Vibration	10~500Hz, 2G 10min./1 cycle,period for 60min. each along X,Y,Z axes	
Safety& EMC	Safety standards	EN61347	
	Withstand voltage	I/P-O/P: 3.75KVac	
	Isolation resistance	I/P-O/P:100MΩ/500VDC/25°C/70%RH	
	EMC EMISSION	EN55015; EN61000-3-2; EN61000-3-3;	
	EMC IMMUNITY	EN61547	
Others	Net. Weight	0.46KG	
	Dimension	220*59*33mm (L*W*H)	
	Warranty	5 Years	

#### 2.2 Characteristic Curve

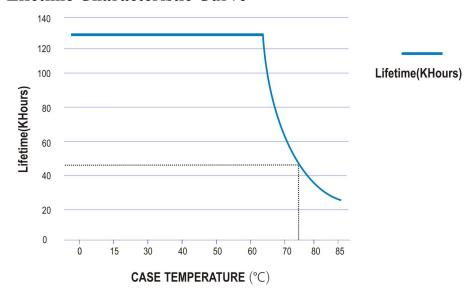
#### 2.2.1 Power Factor Characteristic Curve



### 2.2.2 Power Efficiency Characteristic Curve

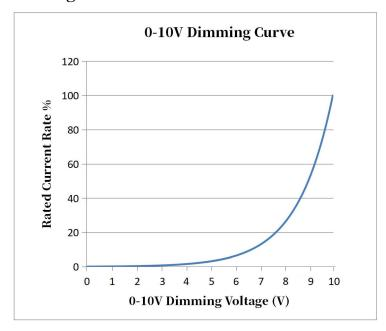


#### 2.2.3 Lifetime Characteristic Curve





### 2.2.4 Dimming Curve





### 3. Real Photo



